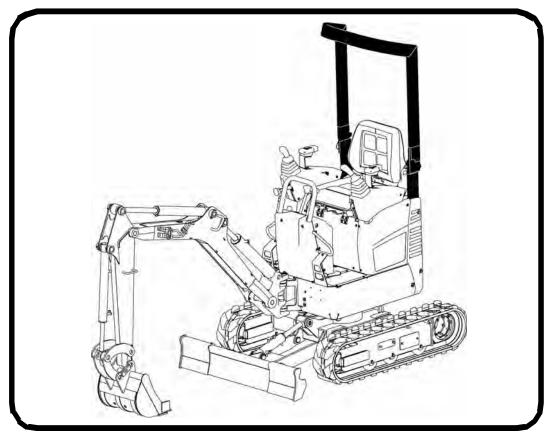


Service Manual 418 Compact Excavator

S/N AB4711001 & Above S/N B39211001 & Above





MAINTENANCE SAFETY




Training is necessary before operating or servicing machine. Read and understand the Operation and Maintenance Manual, Operator's Handbook and signs (stickers) on machine. Follow warnings and instructions in the manuals when making repairs, adjustments or servicing. Check for correct function after adjustments, repairs or service. Untrained operators and failure to follow instructions can cause injury or death.


W-2003-0807

A


Safety Alert Symbol: This symbol with a warning statement, means: "Warning, be alert! Your safety is involved!" Carefully read the message that follows.




Never service the Bobcat Compact Excavator without instructions.



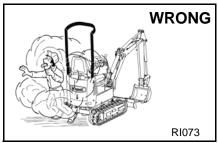
Use the correct procedure to lift and support the excavator.




Cleaning and maintenance are required daily.



Have good ventilation when welding or grinding painted parts. Wear dust mask when grinding painted parts. Toxic dust and gas can be produced.



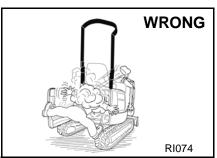
✓ Vent exhaust to outside when engine must be run for service.
 ✓ Exhaust system must be tightly sealed. Exhaust fumes can kill without warning.



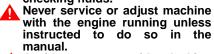
▲ Always lower the bucket and blade to the ground before doing any maintenance.
 ▲ Never modify equipment or add

Bobcat Company.

attachments not approved by

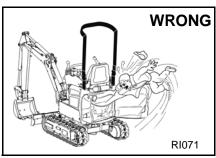


▲ Stop, cool and clean engine of flammable materials before checking fluids.



Avoid contact with leaking hydraulic fluid or diesel fuel under pressure. It can penetrate the skin or eyes.

Never fill fuel tank with engine running, while smoking, or when near open flame.



Keep body, jewellery and clothing away from moving parts, electrical contact, hot parts and exhaust.

contact, hot parts and exhaust.

Wear eye protection to guard from battery acid, compressed springs, fluids under pressure and flying debris when engines are running or tools are used. Use eye protections approved for type of welding.

Keep tailgate closed except for service. Close and latch tailgate before operating the excavator.



Lead-acid batteries produce flammable and explosive gases.

Keep arcs, sparks, flames and lighted tobacco away from batteries.

Batteries contain acid which burns eyes or skin on contact.

Wear protective clothing. If acid contacts body, flush well with water. For eye contact flush well and get immediate medical attention.

Maintenance procedures which are given in the Operation and Maintenance Manual can be performed by the owner/operator without any specific technical training. Maintenance procedures which are **not** in the Operation and Maintenance Manual must be performed **ONLY BY QUALIFIED BOBCAT SERVICE PERSONNEL. Always use genuine Bobcat replacement parts.**



CONTENTS

AFETY AND MAINTENANCE 10-0°
YDRAULIC SYSTEM
NDERCARRIAGE30-0 ⁻
PPERSTRUCTURE AND SWING SECTION40-0
ECTRICAL SYSTEM & ANALYSIS50-0
NGINE SERVICE
PECIFICATIONS SPEC-0 ²
PHABETICAL INDEX